#### **ROTARY MOTORIZED VALVES**

# **ACTUATOR**

# **SERIES 90 3-POINT**

ESBE actuator Series 90 for operating ESBE mixing valves DN 15–150. This series is provided with adjustable cam discs to obtain an operating range 30°–180° or even 270°, depending on version, which makes the series very flexible.



#### **OPERATION**

The ESBE series 90 actuator is a compact actuator for operating rotary mixing valves. The actuator is reversible and is provided with limit switches which are actuated by cam discs. By adjusting the cam discs an operating range from 30° to 180° can be obtained except for 1205 33 00 which has an operating range of 270°. The actuator is provided with a disconnection for manual operation and has an indication on the front showing valve position.

The 3-point signal control actuator is available for 24 VAC, 50/60 Hz, or 230V, 50 Hz with different running times as shown in the table.

#### **OPTIONS**

Separate auxiliary switch, see table next page marked \*\*
\_\_\_\_\_ Art. No. 9810 06 90



To operate the valve manually, push the button and use the lever. The electric current is automatically disconnected as long as the button is in the lower position.



Turn the valve to the desired position.



To return to automatic operation, bring the lever to the position where it locks, and the button returns to the upper position. The current supply is now connected.

### **SUITABLE MIXING VALVES**

The actuator is supplied complete with an adaptor kit for easily fitting onto an ESBE rotary mixing valve.

- Series VRG100\*
- Series VRG200\*
- Series VRG300\*
- Series VRB100\*
- Series MG
- Series G
- Series F
- Series BIV
- Series T, TMSeries H and HG
- \*Separate adaptor kit is required,

## **LINKAGE KITS**

Required adaptor kits for easily fitting onto an ESBE rotary mixing valve is available in two different styles. Adaptor kit designed for ESBE mixing valve series MG, G, F, BIV, H, HG is supplied with each actuator. Adaptor kits for ESBE mixing valve series VRG and VRB can be ordered separetely. Art. No.

1605 13 00 (= supplied with actuator)
\_\_\_\_\_\_ ESBE valve series MG, G, F, BIV, T, TM, H, HG
1605 34 00 (= supplied with Art. No. 1205 33 00)
\_\_\_\_\_ ESBE valve series MG, G, F, BIV, T, TM, H, HG
1605 33 00 ESBE valve series VRG, VRB

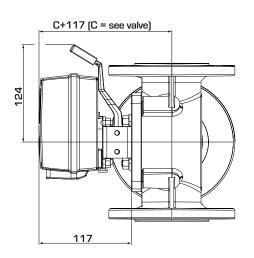
Adaptor kits for other mixing valves and valves built-into boilers are available as follows:

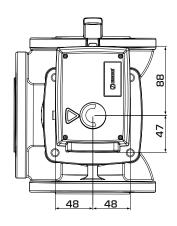
	Art. No.
BRV	1605 35 00
Centra ZR, DR, DRG, DRU (≤DN50)	1605 16 00
Centra Kompakt DRK/ZRK	1605 17 00
CTC, linear movement	1605 19 00
BRV, Meibes, Oventrop, Watts	1605 36 00
Sauter MH32H42	1605 13 00
Siemens VBG31, VBI31, VBF21, VCI31	1605 25 00
TA-VTR, TA-STM	1605 14 00
Schneider Electric/TAC-TRV	1605 26 00
Viessmann (all nominal diameters)	1605 15 00
WITA	1605 18 00
4 00 _ Various adaptor kits for built-in mixing valves	1605 20-24

TECHNICAL DATA	
Ambient temperature:	max. +55°C
	min15°C
Power supply:	24 ± 10% VAC, 50 Hz
	230 ± 10% VAC, 50 Hz
Power consumption:	Actuator 24 VAC, 2 VA
	Actuator 230 VAC, 5 VA
Enclosure rating:	IP 54
Protection class:	II
Torque:	See table
Rating auxiliary switch:	
Weight:	O.8 kg
C	

# **ACTUATOR**

# **SERIES 90 3-POINT**





Installation dimensions for Actuator Series 90 with ESBE series MG, G, F, T/TM, H/HG and BIV mixing valves

## SERIES 90, 3-POINT 24 V AC

Art. No.	Reference	Voltage [V AC]	Running time 90° [s]	Torque [Nm]	Control signal*	Remark
1205 02 00	91	24	15	5	3-point SPDT	Separate auxiliary switch as option* *
1205 04 00	91M		15	5	3-point SPDT	With premounted auxiliary switch
1205 06 00	92	24	60	15	3-point SPDT	Separate auxiliary switch as option* *
1205 11 00	92M		60	15	3-point SPD i	With premounted auxiliary switch
1205 07 00	92-2	24	120	15	3-point SPDT	Separate auxiliary switch as option* *
1205 09 00	92-2M		120	15	3-point SPD i	With premounted auxiliary switch
1205 13 00	93	24	240	15	O maint CDDT	Separate auxiliary switch as option* *
1205 15 00	93M		240	15	3-point SPDT	With premounted auxiliary switch

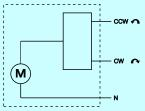
## SERIES 90, 3-POINT 230 V AC

Art. No.	Reference	Voltage [V AC]	Running time 90° [s]	Torque [Nm]	Control signal*	Remark
1205 17 00	94	230	15	5	3-point SPDT	Separate auxiliary switch as option* *
1205 18 00	94M		15	5	3-hoirit 2501	With premounted auxiliary switch
1205 19 00	95	230	60	15	3-point SPDT	Separate auxiliary switch as option* *
1205 22 00	95M		60	15	3-hoirit 2501	With premounted auxiliary switch
1205 20 00	95-2	230	120	15	Oi-+ CDDT	Separate auxiliary switch as option* *
1205 21 00	95-2M		120	10	3-point SPDT	With premounted auxiliary switch
1205 33 00	95-270M	230	50***	5	3-point SPDT	With premounted auxiliary switch Operating range 270°
1205 23 00	96	230	0.40	15	O maint CDDT	Separate auxiliary switch as option* *
1205 24 00	96M		240	10	3-point SPDT	With premounted auxiliary switch

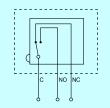
<sup>\* 3-</sup>point SPDT = Single Pole Double Throw \*\*\* Running time 270° - 150s (preset)

# WIRING

The actuator should be preceded by a multi-pole contact breaker in the fixed installation.



1205 02 00, 1205 06 00, 1205 07 00, 1205 13 00, 1205 17 00, 1205 19 00, 1205 20 00, 1205 23 00



Auxiliary switch

Actuator with premounted auxiliary switch, Art. No. 1205 (04) 00, (09), (11), (15), (18), (21), (22), (24), (33) These actuators are supplied with one auxiliary switch. To set the switch position, remove the actuator cover and turn the cam sleeve to the desired position.